

AceColor Prestained Protein Marker (8.5-180 kDa)

Cat. No. A1053

Pack Size 2*250µL/Tube, 100mL/Bottle, 1L/Bottle

Appearance Dark blue solution

Storage Buffer 20mM Tris-H3PO4(pH7.5), 2mM EDTA, 1.5% (W/V) SDS, 15% (W/V) Glycerol,

4M Urea, 3mM DTT, 0.1% (V/V) Proclin300

Quality Control Tested in SDS-PAGE and western blotting

Shelf life Stable at -20°C for 36 months; 4°C for 3 months; 25°C for 4 weeks

Information

ACE Biolabs AceColor Prestained Protein Ladder is a mixture of 10 blue-, a orange-, and a green-stained proteins (8.5 to 180 kDa) for use as size standards in protein electrophoresis (SDS-PAGE) and Western blotting. Molecular Weight: 180, 130, 95, 72(orange), 55, 43, 34, 25, 17, 8.5(green) kDa The protein ladder is supplied in a ready-to-use format for direct loading onto gels; no need to heat, reduce, or add sample buffer prior to use.

Applications

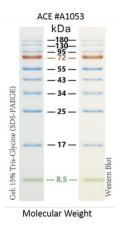
- · Monitoring protein migration during SDS-PAGE.
- · Monitoring protein transfer efficiency on membranes after Western blot transferring.
- Sizing estimation of proteins on SDS-PAGE and Western blots.


Protocol


- For SDS-PAGE: Loading 3 μl or 5 μl per well for clear monitoring electrophoresis on a 15-well or 10-well mini-gel. Apply
 more for a thicker (> 1.5 mm) or larger gel.
- For Western blotting: Loading 1.5~2.5 μl per well for monitoring electrophoresis and general Western blot transferring efficiency. Apply more for a thicker (> 1.5 mm) or larger gel.

Note: Do NOT heat, dilute, or add reducing agents before loading.

Image







Product Use Limitation

These products are intended for research use only.